Reducing Poverty: The Progress We Have Made and the Path Forward

Jason Furman
Chairman, Council of Economic Advisers



Center on Budget and Policy Priorities
Washington, DC
January 17, 2017

- 1. Recent Developments in Poverty and Policy
- 2. Poverty Over the Last Fifty Years
- 3. The Role of Tax & Transfer Programs in the Short Run

- 4. How To Raise Market Incomes
- 5. The Agenda Going Forward

1. Recent Developments in Poverty and Policy

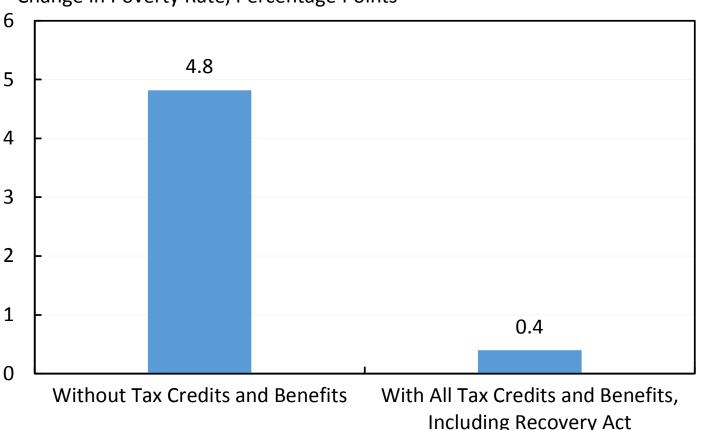
- 2. Poverty Over the Last Fifty Years
- 3. The Role of Tax & Transfer Programs in the Short Run

- 4. How To Raise Market Incomes
- 5. The Agenda Going Forward

The Safety Net—and Its Temporary Expansion—Cushioned Much of the Blow From the Great Recession

Change in Poverty Rate from 2007 to 2010, Without and With Tax Credits and Benefits

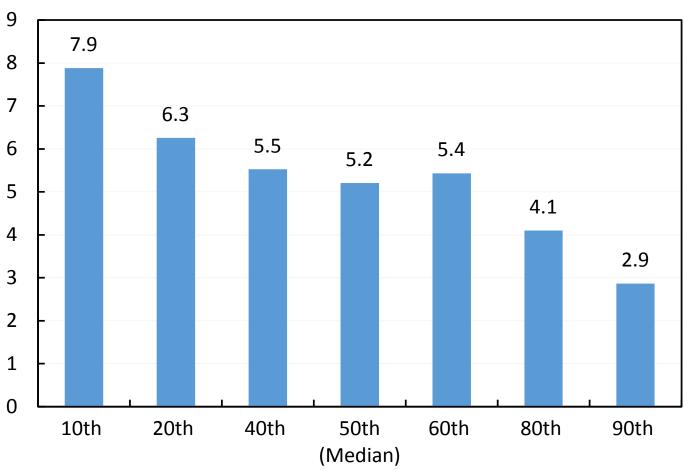
Change in Poverty Rate, Percentage Points



In 2015, Income Increased for Households Across Distribution, With Largest Gains at Bottom and Middle

Growth in Real Household Income by Percentile, 2014-2015

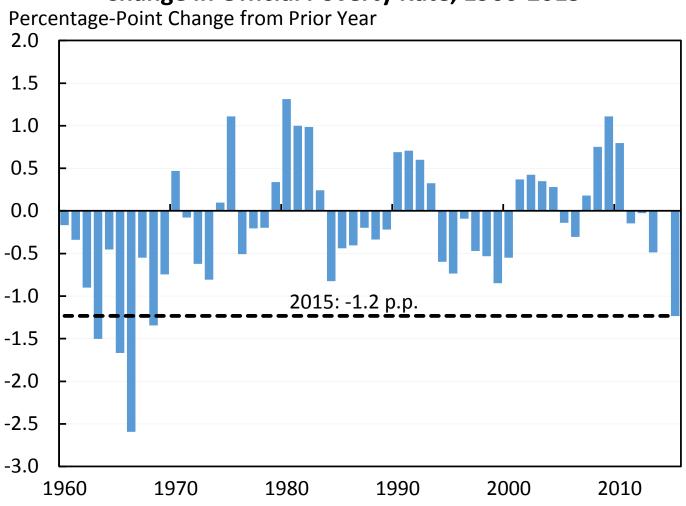




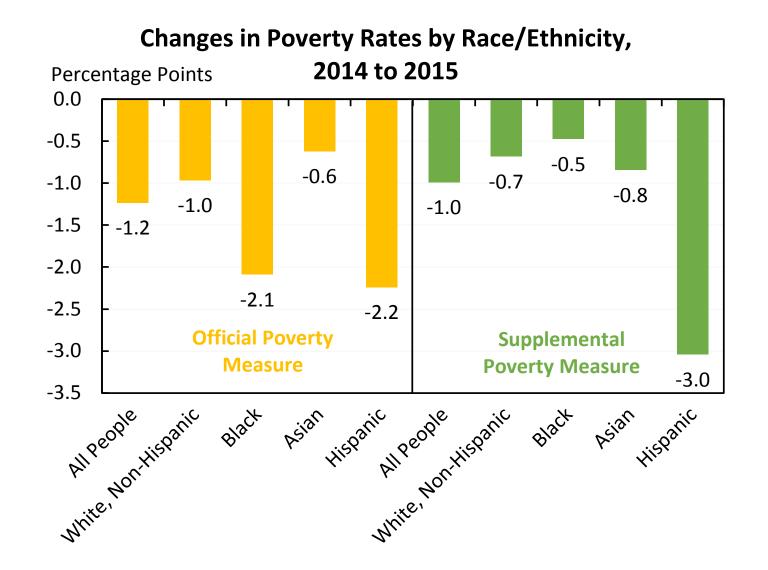
4

Largest Decline in Official Poverty Rate Since the 1960s



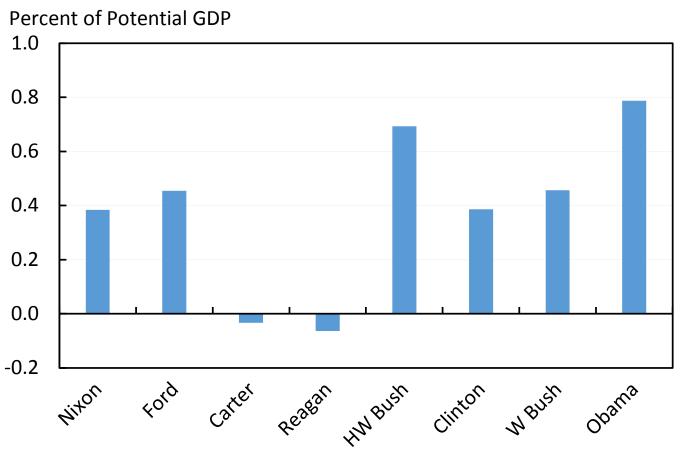


Poverty Declined for All Groups



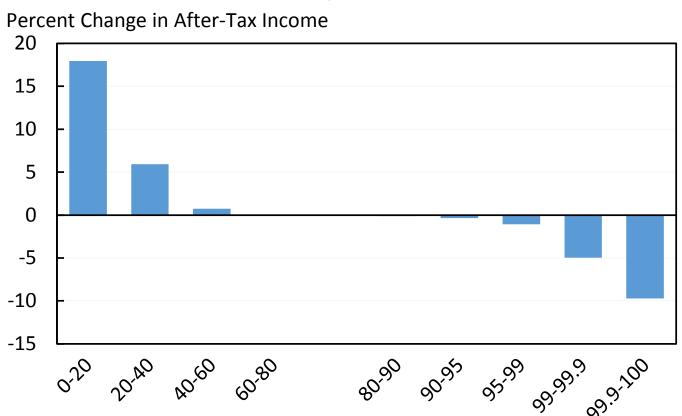
President Obama Has Overseen the Largest Federal Investment in Inequality-Reducing Transfers of Any President Since the Great Society

Change in Spending on Major Anti-Inequality Programs by Term, 1968-2016



Tax-and-Transfer Changes Since 2009 Have Resulted in Large Increases in Income for the Poor and Reduced Inequality

Change in After-Tax Income by Income Percentile: Changes in Tax Policy Since 2009 and ACA Coverage Provisions, 2017



1. Recent Developments in Poverty and Policy

2. Poverty Over the Last Fifty Years

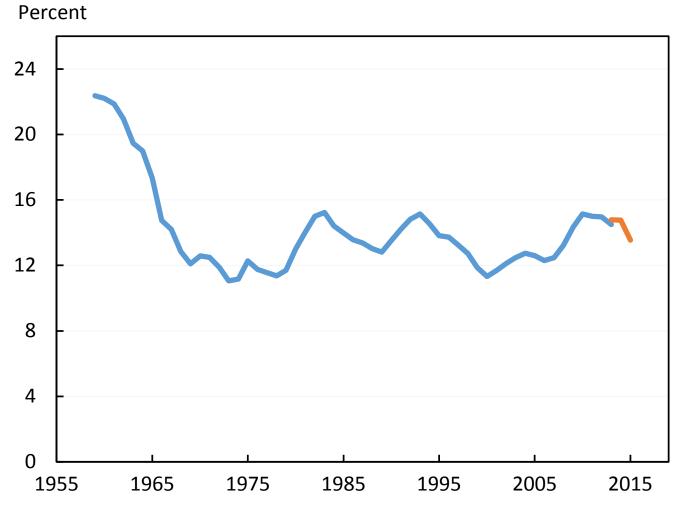
3. The Role of Tax & Transfer Programs in the Short Run

4. How To Raise Market Incomes

5. The Agenda Going Forward

Little Progress in Official Poverty Measure Over the Last Five Decades





Source: Census Bureau; CEA calculations.

The Official Poverty Measure Exists in Measurement Limbo Between Market Income and Actual Income

The official poverty measure includes:

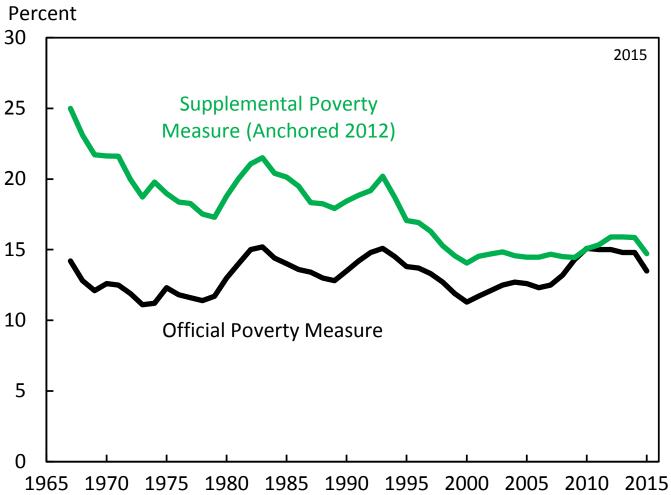
- Pre-tax income
- Cash transfers (e.g. cash welfare or payments from unemployment insurance or Social Security)

But it excludes critical parts of the safety net:

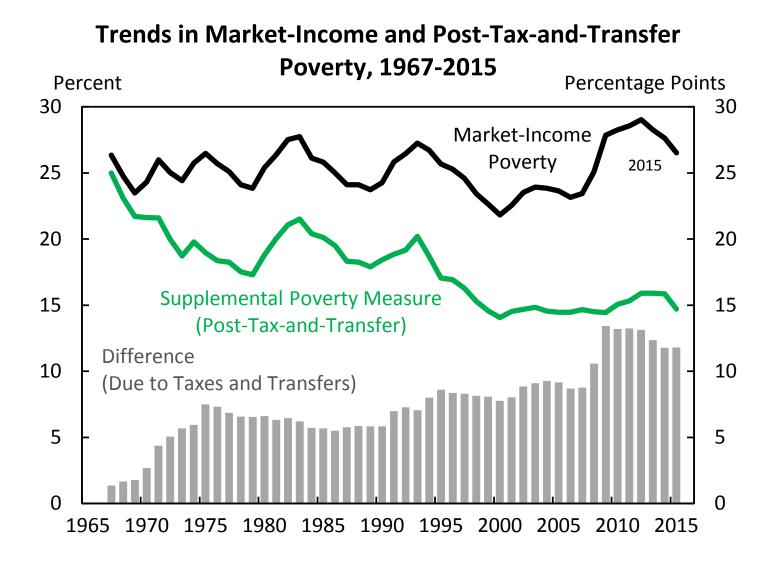
- Tax payments
- Tax credits (e.g., the EITC)
- Non-cash transfers (e.g., SNAP)

Using Supplemental Poverty Measure, Poverty Rate Has Declined 41 Percent Since 1967

Official vs. Anchored Supplemental Poverty Rates, 1967-2015



No Progress on Market-Income Poverty—All of the Gains Have Been Post-Tax-and-Transfer



Summary of Key Facts on Poverty Trends

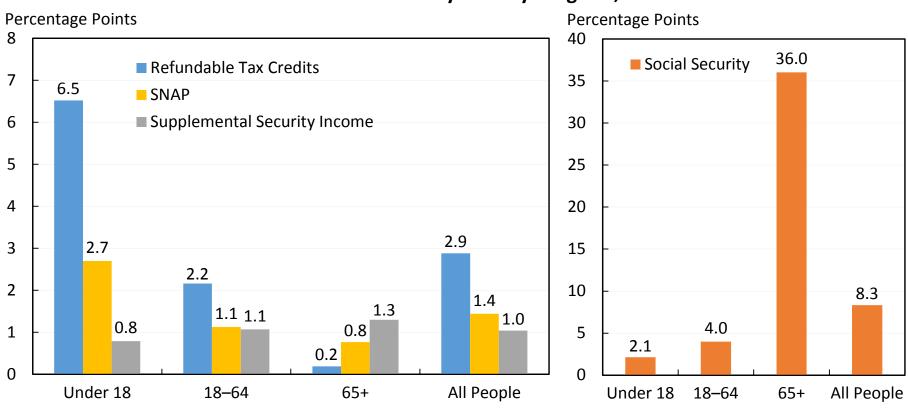
- 1. Market-income poverty, though varying over the business cycle, has remained essentially flat over the past fifty years.
- 2. The antipoverty impact of government safety net programs has grown over time.
- 3. Government safety net programs are particularly important for reducing deep poverty.
- 4. Taxes and transfers directly reduce cyclical swings in poverty.

- 1. Recent Developments in Poverty and Policy
- 2. Poverty Over the Last Fifty Years
- 3. The Role of Tax & Transfer Programs in the Short Run

- 4. How To Raise Market Incomes
- 5. The Agenda Going Forward

Role of Selected Programs in Reducing Poverty

Reduction in Poverty Rate by Program, 2015

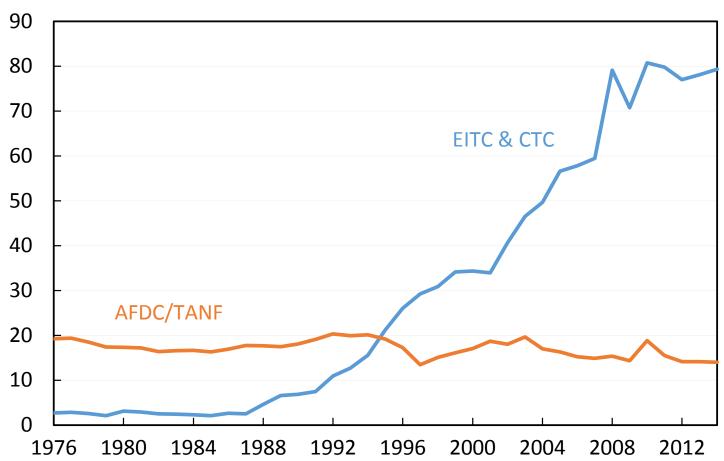


Source: Census Bureau.

Expansion of Tax Credits in Addressing Poverty

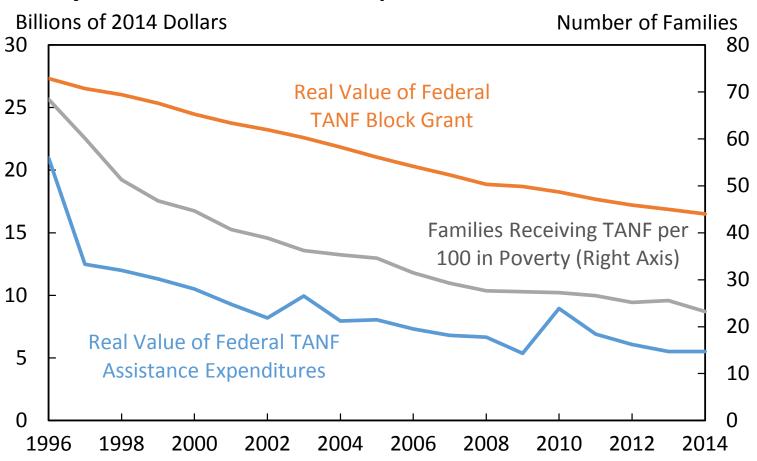
Federal AFDC/TANF v. EITC & CTC Expenditures, 1976–2014





The Large Decline in the Value of the TANF Block Grant Adjusted for Inflation and Population

Value of Federal TANF Block Grant and Assistance Expenditures, Adjusted for Inflation and Population Growth, 1996-2014



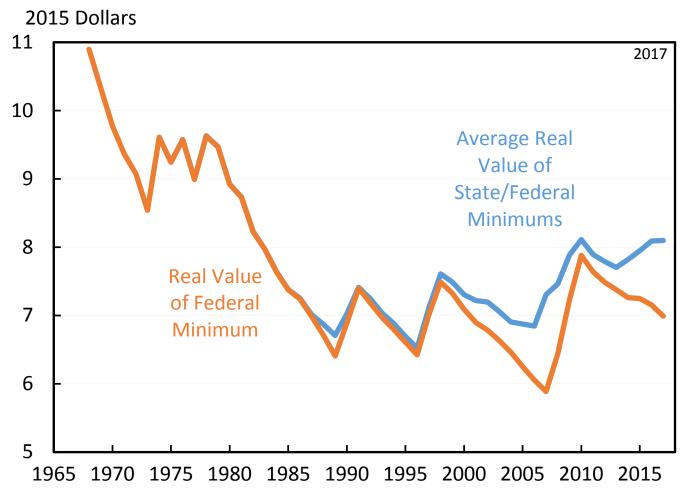
- 1. Recent Developments in Poverty and Policy
- 2. Poverty Over the Last Fifty Years
- 3. The Role of Tax & Transfer Programs in the Short Run

4. How To Raise Market Incomes

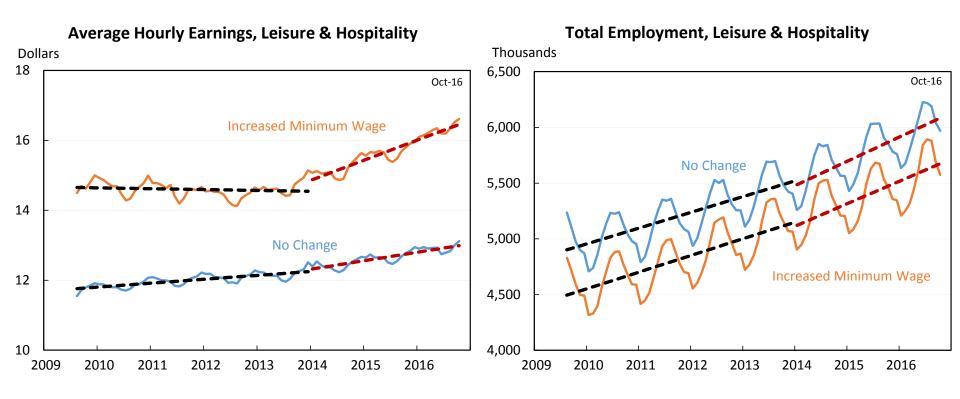
5. The Agenda Going Forward

22 States & DC Have Raised Their Minimum Wages

Real Value of Federal and State Minimum Wages, 1968-2017



The Result Has Been Growth in Earnings Without a Discernable Effect on Employment

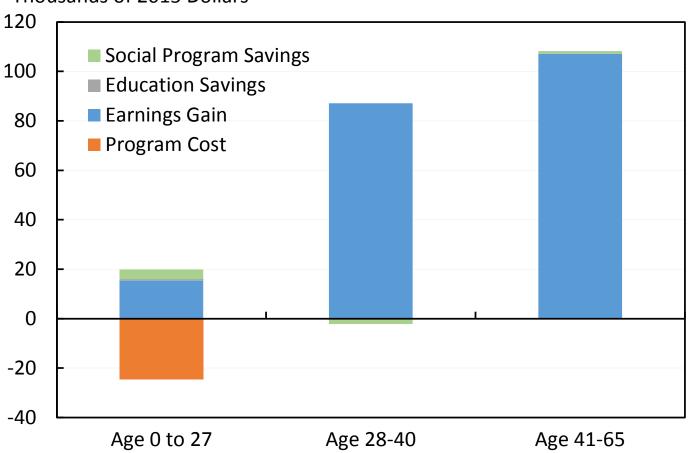


Source: Black et al. (2016).

Investments in Preschool Can Have Long-Run Benefits

Net Benefit Per Child of Perry Preschool Rises Over Lifecycle

Thousands of 2015 Dollars

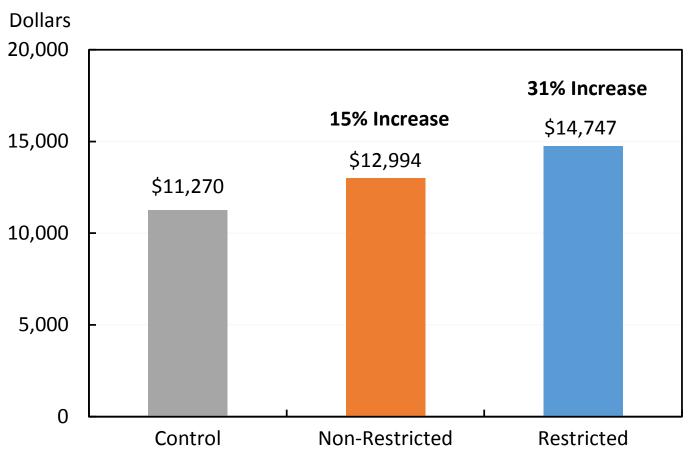


Note: Estimates based on Heckman et al. (2010) using undiscounted 2006 dollars converted to 2015 dollars using CPI-U-RS. Additional costs and benefits, such as education beyond age 27, vocational training, savings from crime reduction, health benefits, and maternal earnings, have not been quantified in this chart.

Source: Heckman et al. (2010); CEA calculations.

Evidence on Moving to Opportunity (MTO)

Average Annual Earnings in Adulthood Among Children Younger Than 13 When Their Family Participated in MTO



A Wide Range of Programs for Children Have Long-Run Benefits

- Head Start: increased high school completion and college attendance; reduced crime and teen parenthood; and improved health status and mortality rates
 - By one estimate, yielded benefit-cost ratio in excess of seven
- Medicaid: increased high school graduation, college completion, and earnings for women; reduced hospitalization and mortality risk for black children later in life
- **SNAP**: improved high school graduation rates by 18 percentage points; reduced obesity, high blood pressure, and diabetes in adulthood; girls grew up to be more economically self-sufficient
- **EITC**: lowered prevalence of low-birth weight among single mothers, raised elementary and middle school scores for children, increased college enrollment

- 1. Recent Developments in Poverty and Policy
- 2. Poverty Over the Last Fifty Years
- 3. The Role of Tax & Transfer Programs in the Short Run

- 4. How To Raise Market Incomes
- 5. The Agenda Going Forward

Conclusion: The Agenda Going Forward

- 1. First, do no harm
- 2. Going forward <u>higher market incomes will be</u>
 <u>critical</u>—which depends on a stronger overall
 economy and policies to help raise wages, connect
 workers to jobs and enhance their skills to succeed in
 those jobs
- 3. Further steps are needed to improve the safety net—and to make it even more countercyclical
- 4. We also need to think harder about the people who fall through the cracks in the existing social safety net

Reducing Poverty: The Progress We Have Made and the Path Forward

Jason Furman
Chairman, Council of Economic Advisers



Center on Budget and Policy Priorities
Washington, DC
January 17, 2017