Testimony Before the Subcommittee on Antitrust, Competition Policy and Consumer Rights

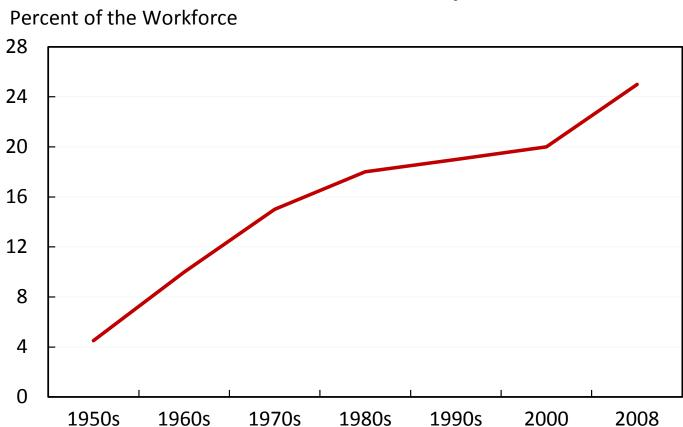
Jason Furman
Chairman, Council of Economic Advisers



February 2, 2016

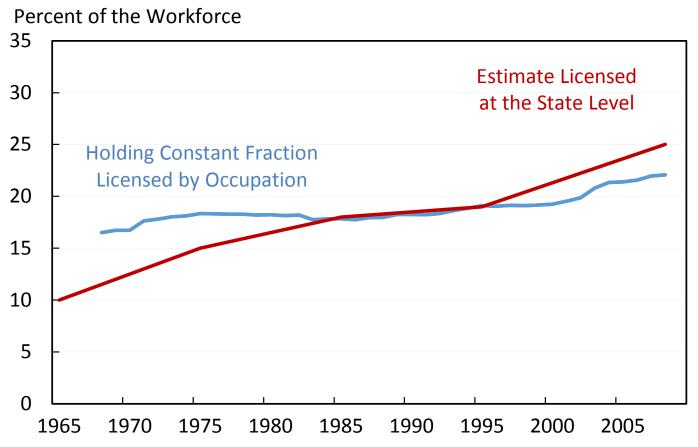
The Share of Workers Licensed at the State Level Has Risen Five-Fold Since the 1950s

Figure 1
Share of Workers with a State Occupational License



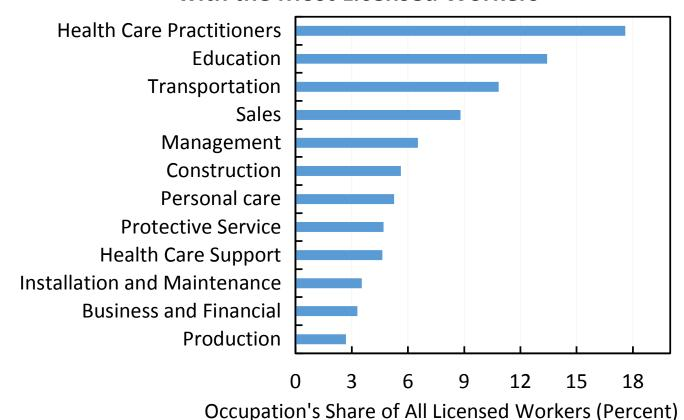
Around Two-Thirds of the Increase in Licensing Is Driven by More Professions Being Licensed

Figure 2
Percent Licensed Over Time: Estimated and Counterfactual



Licensing Has Expanded into New Sectors

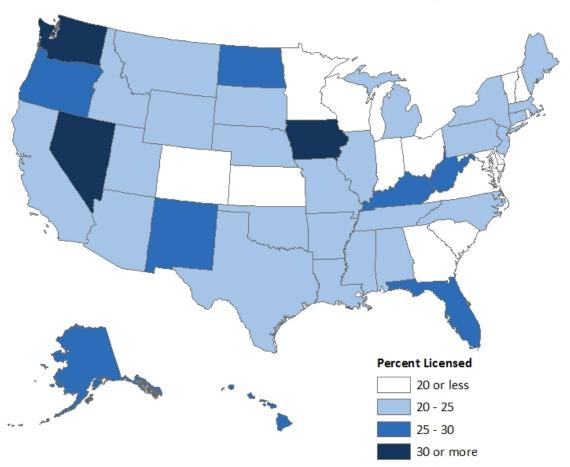
Figure 3
Share of All Licensed Workers in the 12 Occupations with the Most Licensed Workers



Source: Kleiner and Krueger (2013) Westat data; Current Population Survey Outgoing Rotation Group; CEA calculations.

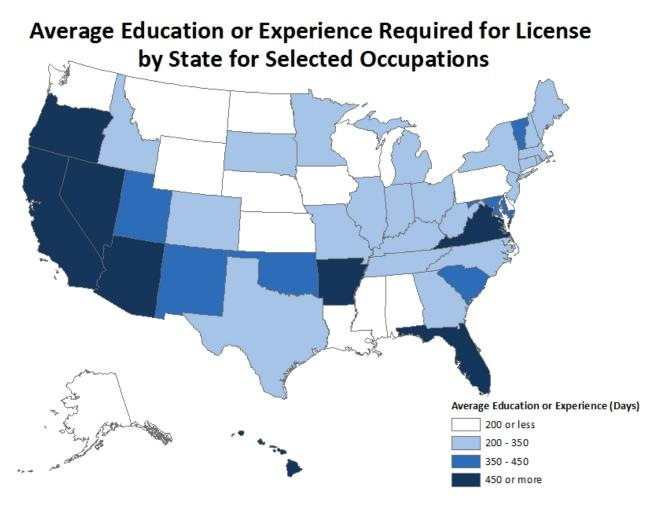
Licensing Is Very Uneven Across States

Figure 4
Percent of Workforce Licensed by State



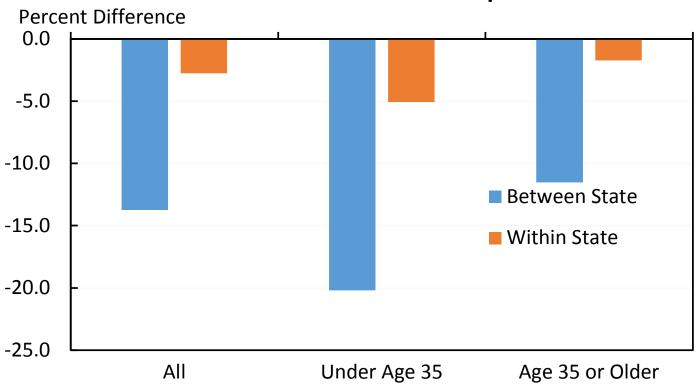
States Also Differ in the Requirements for their Licenses

Figure 5

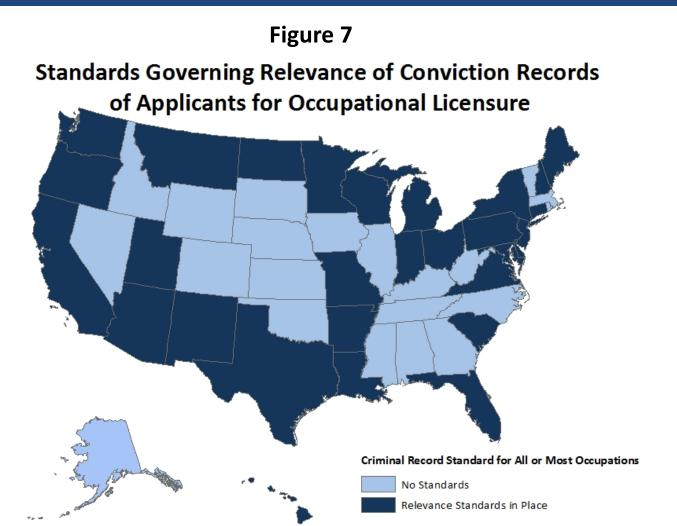


Licensing Decreases Mobility Across State Lines

Figure 6
Difference in Migration Rates of Workers in Most vs. Least Licensed Occupations

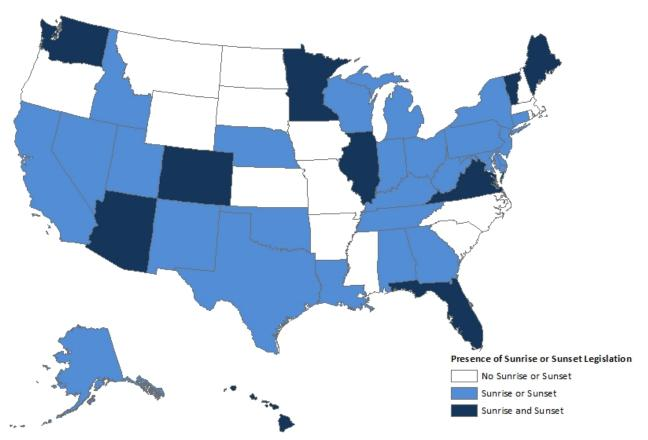


Only Some States Have General Standards Governing the Relevance of Conviction Records



Only Some States Have Sunrise and Sunset Review Processes for Licensing Laws

Figure 8
States with Sunrise and Sunset Legislation



Testimony Before the Subcommittee on Antitrust, Competition Policy and Consumer Rights

Jason Furman
Chairman, Council of Economic Advisers



February 2, 2016